## 1918 Czech Scout Post Fakes, Forgeries, and Facsimiles

SOSSI National Meeting
St Louis Stamp Expo 2018
March 17, 2018
Frederick P. Lawrence, Ph.D., FRPSL
Gilbert, Arizona

#### Overview

- Scout Post Stamps & Overprints
- Nongenuine Stamps & Overprints
  - Fakes/Forgeries in PADĚLKY Book
  - Modern Era Facsimiles
- Scout Post Handstamps
- Pittermann Categories of Entires
- Forged Entires
  - Covers
  - Telegrams
- Wrap Up





#### Scout Post Stamps

10h blue

20h red





#### "Arrival of President Masaryk" Overprints

10h blue

20h red





## Nongenuine Stamps & Overprints

Fakes/Forgeries in PADĚLKY Book



#### PADĚLKY Book



#### Genuine 10h

- 1. The cross on the crown is centered in the center.
- 2. There is a colored line in the mane.
- 3. Beneath the mane the left leg is lengthened with a line into the body.
- 4. The outline of the body of the lion is made with one stroke of the burring tool.
- 5. The hooks on the letters S and C have a sharp shape.
- 6. The letter D is under the letter S. The letter I is directly under the space between the letters U and Z.



#### Genuine 10h

- 1. The cross on the crown is centered in the center.
- 2. There is a colored line in the mane.
- 3. Beneath the mane the left leg is lengthened with a line into the body.
- 4. The outline of the body of the lion is made with one stroke of the burring tool.
- 5. The hooks on the letters S and C have a sharp shape.
- 6. The letter D is under the letter S. The letter I is directly under the space between the letters U and Z.



### Genuine 20h

- 1. The lion's tongue is curved towards the top, beneath is a thin parallel line.
- 2. The second lock of the lower mane is ended with a short line.
- 3. The outline of the left front leg is ended with a small indentation into the body.
- 4. The paws have very distinct shaped claws.
- 5. Under the knee of the right hind leg there is found a small indentation.
- 6. The letters S and C in the words POSTA CESKYCH are true.
- 7. The B in the word
  SLUZBACH has top and
  lower curves equal in
  roundness.



## Genuine 20h

- 1. The lion's tongue is curved towards the top, beneath is a thin parallel line.
- 2. The second lock of the lower mane is ended with a short line.
- 3. The outline of the left front leg is ended with a small indentation into the body.
- 4. The paws have very distinct shaped claws.
- 5. Under the knee of the right hind leg there is found a small indentation.
- 6. The letters S and C in the words POSTA CESKYCH are true.
- The B in the word
   SLUZBACH has top and
   lower curves equal in
   roundness.



#### Forgery A 10h

- 1. The middle of the crown of the lion's head has the same design as the original 20h stamp.
- 2. The colored line in the mane is missing.
- 3. The left leg of the lion has only a small line leading into the body.
- 4. The line of the outlie of the lion's body is deformed and open in the middle.
- 5. The hooks over the letters S and C are smaller than on the genuine.
- 6. The letter D is shifted to the left and under the letter S. The letter I is to the left and under the letter U.
- 7. The indentation under the right knee of the hind foot is like the 20h value and is a little wider.
  (The genuine 10h does not have this indentation.)
- The left leg has a small colored dot between the first and second claw.



#### Forgery A 10h

- 1. The middle of the crown of the lion's head has the same design as the original 20h stamp.
- 2. The colored line in the mane is missing.
- 3. The left leg of the lion has only a small line leading into the body.
- 4. The line of the outlie of the lion's body is deformed and open in the middle.
- 5. The hooks over the letters S and C are smaller than on the genuine.
- 6. The letter D is shifted to the left and under the letter S. The letter I is to the left and under the letter U.
- 7. The indentation under the right knee of the hind foot is like the 20h value and is a little wider.

  (The genuine 10h does not have this indentation.)
- The left leg has a small colored dot between the first and second claw.



### Forgery A 20h

- 1. There is a curved beak under the tongue. In the original there is a small line.
- 2. Second lock of the lower mane runs out into a long line.
- 3. Outline of the left front leg has a parallel small curve.
- 4. The claws are coarse and uneven.
- 5. The indentation is missing under the knee of the right hind leg, which is characteristic on the genuine.
- The letter C in the word CESKYCH is deformed.
- 7. The letter S in each case is also different than the genuine in that they have smaller curves.
- 8. The letter B in the word SLUZBACH has the curve running into the upright stem at an angle.
- The line above the left knee on the hind leg ends with a dot.



### Forgery A 20h

- 1. There is a curved beak under the tongue. In the original there is a small line.
- 2. Second lock of the lower mane runs out into a long line.
- 3. Outline of the left front leg has a parallel small curve.
- 4. The claws are coarse and uneven.
- 5. The indentation is missing under the knee of the right hind leg, which is characteristic on the genuine.
- The letter C in the word CESKYCH is deformed.
- 7. The letter S in each case is also different than the genuine in that they have smaller curves.
- 8. The letter B in the word SLUZBACH has the curve running into the upright stem at an angle.
- The line above the left knee on the hind leg ends with a dot.



#### Forgery B 10h

- 1. The middle of the crown on the lion's head is the same as in forgery A. Uneven in shape and having the cross in the middle deformed.
- 2. The dot in the mane is missing.
- 3. Left leg of the lion has a small line leading into the body.
- 4. The line creating the outline of the lion's body is deformed and broken in the middle.
- 5. The hooks over the letters S and C are smaller than the genuine.
- 6. The letter D is to the left under the letter S. The letter I is left under the letter U.
- 7. The indentation under the right knee of the hind leg is removed.
- Left leg has a colored dot between the first and second claw.



#### Forgery B 10h

- 1. The middle of the crown on the lion's head is the same as in forgery A. Uneven in shape and having the cross in the middle deformed.
- 2. The dot in the mane is missing.
- 3. Left leg of the lion has a small line leading into the body.
- 4. The line creating the outline of the lion's body is deformed and broken in the middle.
- 5. The hooks over the letters S and C are smaller than the genuine.
- 6. The letter D is to the left under the letter S. The letter I is left under the letter U.
- 7. The indentation under the right knee of the hind leg is removed.
- 8. Left leg has a colored dot between the first and second claw.



#### Forgery B 20h

- 1. The parallel lines are missing under the tongue which curves towards the top.
- 2. The ear is connected with the mane. In the genuine, it is independent.
- 3. The mane has five principal locks The genuine has nine.
- 4. The distance of the left front paw from the knee of the right foot is much smaller.
- 5. The hooks of the letters S, C, Z have the shape of a small curve.
- 6. The stems of the linden leaves do not come together.
- 7. The three ornamental lines in the right and left upper sides are different lengths, while in the original they are the same length.



#### Forgery B 20h

- 1. The parallel lines are missing under the tongue which curves towards the top.
- The ear is connected with the mane. In the genuine, it is independent.
- 3. The mane has five principal locks The genuine has nine.
- 4. The distance of the left front paw from the knee of the right foot is much smaller.
- 5. The hooks of the letters S, C, Z have the shape of a small curve.
- 6. The stems of the linden leaves do not come together.
- 7. The three ornamental lines in the right and left upper sides are different lengths, while in the original they are the same length.



#### Forgery C 10h

- 1. Crown on lion's head has five ornaments. (The genuine has only three).
- 2. The mane is divided with a few coarse strokes and lines.
- The three decorative lines in the right and left top corners are uneven in size.
- 4. The figures 10 are thicker and closer together.
- 5. The stems of the linden leaves are straight down. (The genuine come together.)
- The word NARODNI is shifted to the right noticeably.



#### Forgery C 10h

- 1. Crown on lion's head has five ornaments. (The genuine has only three).
- 2. The mane is divided with a few coarse strokes and lines.
- The three decorative lines in the right and left top corners are uneven in size.
- 4. The figures 10 are thicker and closer together.
- 5. The stems of the linden leaves are straight down. (The genuine come together.)
- The word NARODNI is shifted to the right noticeably.



# "Arrival of President Masaryk" Overprint Genuine 20h

- The letter "i" in the word PRIJEZD has on the left side in the lower portion a small hump.
- 2. The letter "j" in the word PRIJEZD has the right upper corner of the dot and letter slanted, but the lower curve is sharp.
- 3. The letter "t" in the word PRESIDENTA is curved toward the right in the lower section.



#### délka přetisku:

- 1. 12,5 mm
- 2. 18,5 mm
- 3. 19,1 mm

# "Arrival of President Masaryk" Overprint Genuine

- The letter "i" in the word PRIJEZD has on the left side in the lower portion a small hump.
- 2. The letter "j" in the word PRIJEZD has the right upper corner of the dot and letter slanted, but the lower curve is sharp.
- 3. The letter "t" in the word PRESIDENTA is curved toward the right in the lower section.



# "Arrival of President Masaryk" Overprint Forgery

- 1. The letter "i" in the word PRIJEZD is without its hump.
- 2. The letter "j" in the word PRIJEZD has no variation in the dot and the lower part of the letter "j" is rounded.
- 3. The letter "t" in the word PRESIDENTA is shaped differently.



délka přetisku:

1. 12,8 mm

2. 18,8 mm

3. 19,2 mm

## Trial of Red Overprint Forgery (non-Scout stamp)



#### **Overprint Forgeries**



## Overprint Forgeries (genuine Gilbert expert marks-stamps only)



## Overprint & Stamp Forgeries (10h Forgery A + 20h genuine stamps)



## Overprint & Stamp Forgeries (20h Forgery B stamp)



## Majer Auction Lot of Overprint & Stamp Forgeries



## Nongenuine Stamps & Overprints

Modern Era Facsimiles



#### Stamp Facsimiles



#### 10h Stamp Facsimile (Imperforate)



#### Stamp & Overprint Facsimiles



#### Photocopy Facsimiles






# "POSTA SKAUTU" Double Ring Handstamps


With Notches

Without Notches





## "Dopis od skauta ... prevzal ..." Handstamp



# "NV" (NARODNI VYBOR) Handstamps

**Double Ring** 



**Double Oval** 





Classification scheme for 1918 Czech Scout Post entires created by Ing. Pavel Pittermann:



- Category 1: Genuine
   & authentic
- Category 2: Genuine, but not necessarily authentic
- Category 3: Fabricated, maché, fabrik
- Category 4: Forgery


#### Pittermann Category 1 Cover



#### Pittermann Category 1 Telegram



## Pittermann Category 2 Cover



### Pittermann Category 3 Cover













#### Forgery A 10h, Genuine 20h, Non-Scout Handstamps



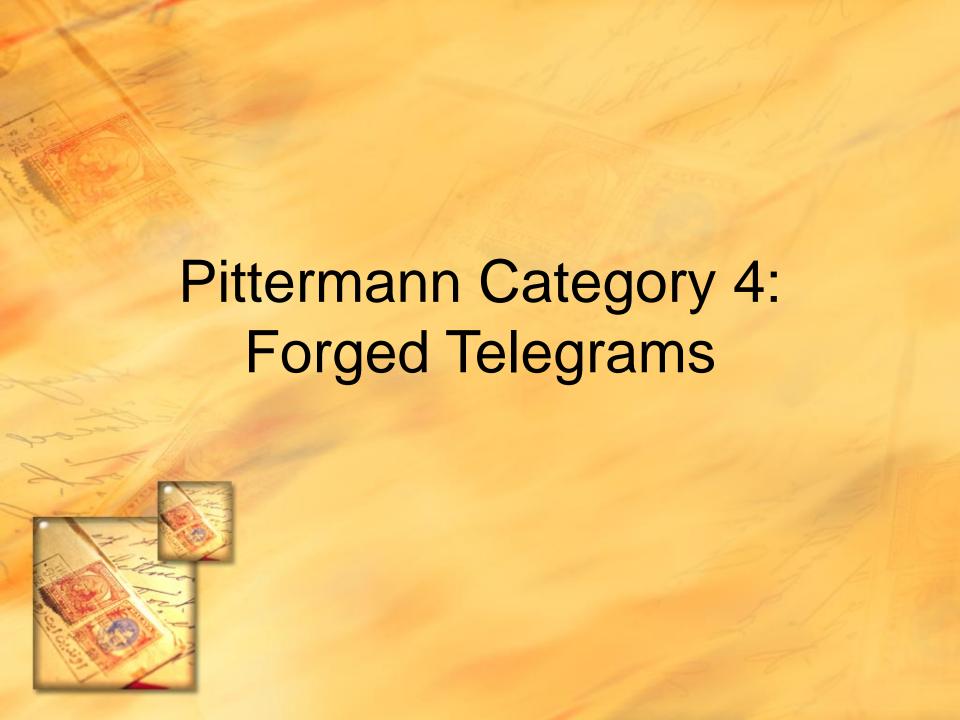




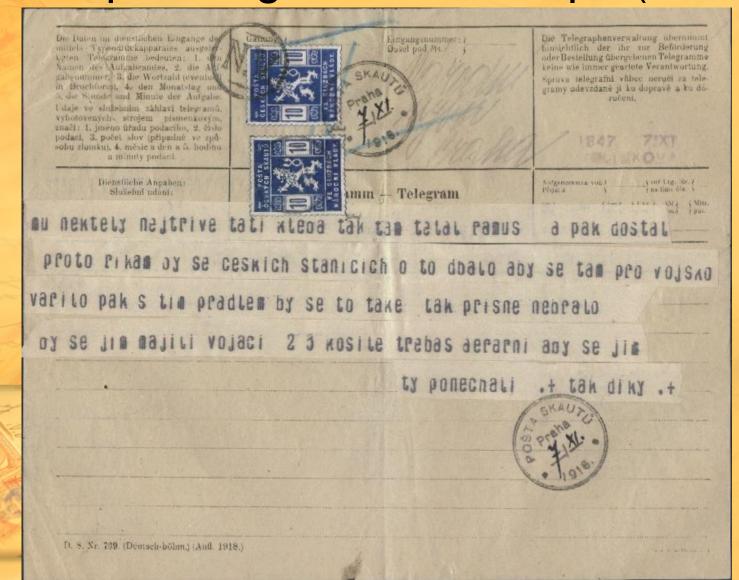


#### Genuine 10h, Forgery A 20h, Non-Scout Handstamp

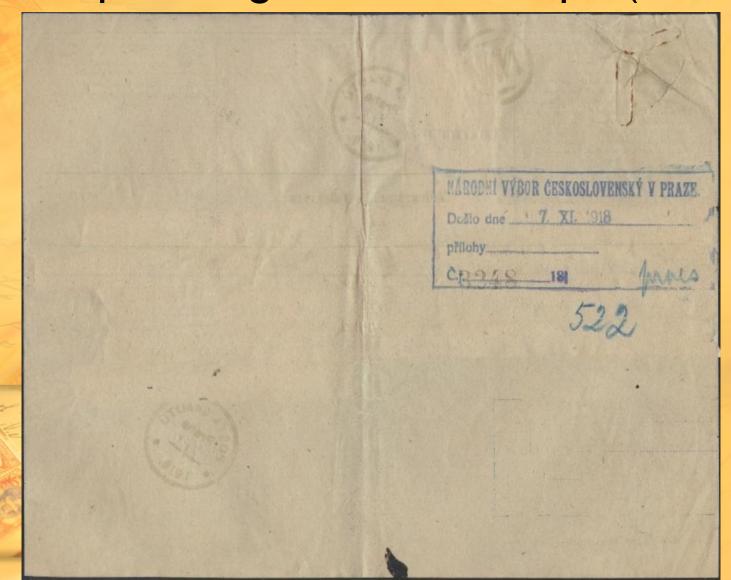




## Original Telegram, Genuine 10h Stamps, Forged Handstamps (front)



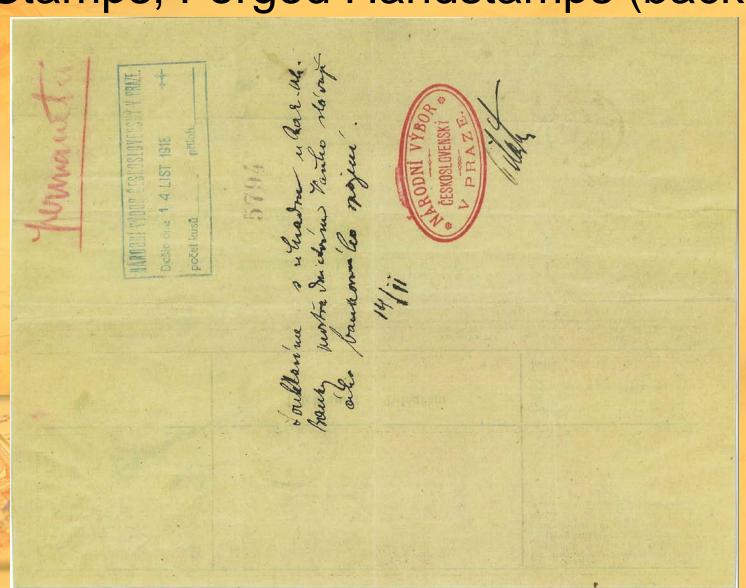
## Original Telegram, Genuine 10h Stamps, Forged Handstamps (back)



## Original Telegram, Genuine 10h Stamps, Forged Handstamps (front)




## Original Telegram, Genuine 10h Stamps, Forged Handstamps (back)



## Original Telegram, Genuine 10h Stamps, Forged Handstamps (front)



## Original Telegram, Genuine 10h Stamps, Forged Handstamps (back)



## Wrap Up

- If you see a 1918 Czech Scout Post fake, forgery or facsimile
  - Scan or photocopy it
  - Forward an image or copy to:

Frederick P. Lawrence

email: <a href="mailto:ieconsulting@cox.net">ieconsulting@cox.net</a>

office phone: 480-839-8796

mobile phone: 480-298-1943

THANK YOU for helping me with my reference collection!